2022-23

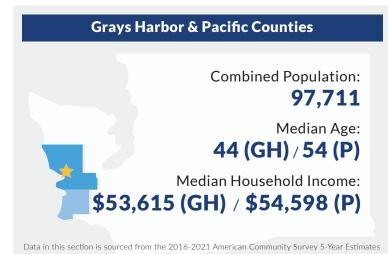
Facts at a Glance




Grays Harbor College provides meaningful and engaging learning opportunities and support services to enhance the knowledge, skills, and abilities of our students and support the cultural and economic needs of our community.

Student Demographics (a) Service Area

Our Students Are: 56.1% White 19.4% Latino/Hispanic 10.0% Race/Ethnicity Unknown 7.4% Two or More Groups American Indian/ 3.0% Alaska Native 2.3% Asian 1.8% Black/African-American 0.2% Pacific Islander 61% 39% **Female** Male

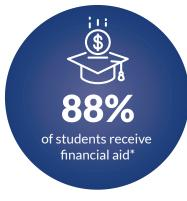














Unique Students

State-Funded:

1.838

Stafford Creek:

703

Running Start:

386



FTE* by Course Modality (b)

Online: **43%**

Face-to-Face: 35%

Hybrid: 8%

Remote Instruction (ITV/Zoom): 6%

Hyflex: 8%

% FTE* Annual Breakout

State-Funded:

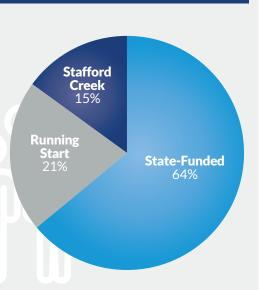
64%

Running Start:

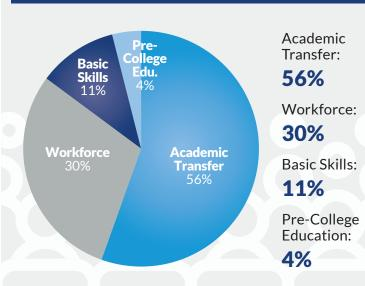
21%

Stafford Creek:

15%



FTE* by Course Intent (a)



Completions

583

Total Awards in 2022-23



High School/GED: 122



Certificate < 45 Credits: **72**



Certificate 45+ Credits: 39



Associate in Applied Science: **67**



Associate in Applied Science, Transfer: 9



Associate in Arts DTA: 218



Associate in Science: 9



Associate in Science DTA: 7



Associate in Technology: 12



Bachelor of Applied Science: 28